

833-868-2500 totalwarehouse.com

The Bendi Forklift

It can stack loads in narrow aisles:



Work indoors or out, climbs steep ramps and loads trailers








Basic Operation of a Bendi. For more information contact us



833-868-2500 REHOUSE totalwarehouse.com

Drive Forward Keeping to the Left Side of the Aisle Until Front Edge of Front Wheels are in Center of Load


Center of load






Rotate Mast 90°

Center of load






Drive Forward Keeping Forks Centered in Pallet. Use Sideshifter if Needed.





Pick up the Load and Back Out Keeping the Load Straight. Use Sideshifter if Needed to


Increase Clearance



Far Corner




Once the Load has Cleared the Opening, Stop and Turn Until Straight






With Forks Straight Drive Away






B3 and B40VAC VNA Models Align Truck in Center of Aisle



Center of Pallet




B3 and B40VAC VNA Models Start turning the Front End






B3 and B40VAC VNA Models Back up as you turn to increase clearance













833-868-2500 totalwarehouse.com